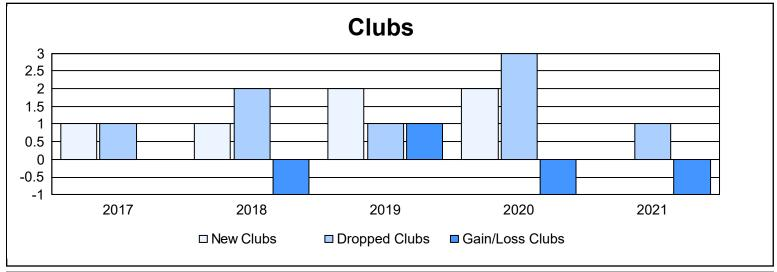
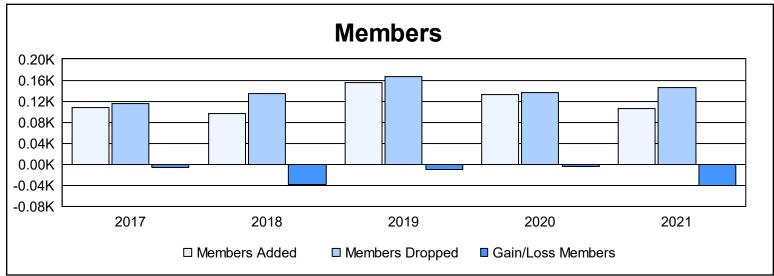
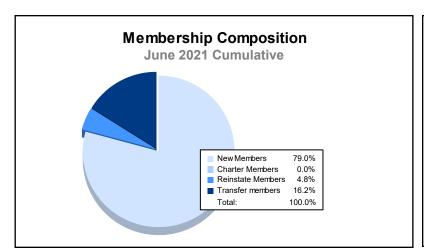
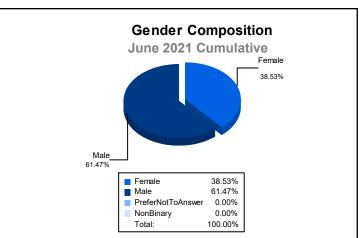
District 103IP As of June 2021 Cumulative

Year	New Clubs	Dropped Clubs	Gain/ Loss Clubs	New Members	Charter Members	Reinstate Members	Transfer Members	Total Member Added	Total Members Dropped	Gain/ Loss Members
2016-2017	1	1	0	66	22	7	13	108	115	-7
2017-2018	1	2	-1	49	20	5	22	96	134	-38
2018-2019	2	1	1	59	67	10	20	156	166	-10
2019-2020	2	3	-1	58	48	3	24	133	137	-4
2020-2021	0	1	-1	83	0	5	17	105	146	-41
Average	1	2	0	63	31	6	19	120	140	-20









MBR0065 Page 2 of 2 8/17/2021 9:40:34AM